| Project | Catalog # | Туре | |
|-------------|-----------|------|--|
| Prepared by | Notes | Date | |



Greengate

ONW/VNW-D-1001-DMV-N

Dual Tech Occupancy Sensor Switch with Dual 120/277VAC Relays (Neutral Required)

Typical Applications

 ${\tt Office} \boldsymbol{\cdot} {\tt Small} \; {\tt Conference} \; {\tt Rooms} \boldsymbol{\cdot} {\tt Lunch/Break} \; {\tt Rooms} \boldsymbol{\cdot} {\tt Classrooms} \boldsymbol{\cdot}$ Restrooms (1-2 Stalls) • Lounges • Waiting Rooms • Closets • Storage Areas

Interactive Menu

- Order Information page 2
- Additional Resources page 2
- Wiring Diagrams page 3
- · Connected Systems page 4
- Product Warranty

Product Certification







Product Features





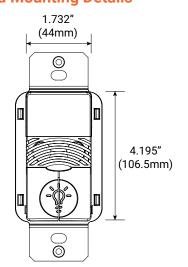




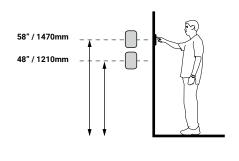
Top Product Features

- · Air-gap switch ensures no leakage current to load
- Selectable built-in light level sensor
- NEMA WD7 Guide robotic method utilized to verify coverage patterns
- Additional pushbutton with light/fan graphic included
- LED Rated

Dimensional and Mounting Details



Scale or Mounting Height







Greengate

Dual Tech Occupancy Sensor Switch with Dual 120/277VAC Relays

Order Information

SAMPLE ORDER NUMBER: ONW-D-1001-DMV-N-W

One single gang wallplate included

Catalog Number

| Catalog Number | Ratings | Coverage | Voltage | Color |
|--|---|--------------------|-----------------------|---|
| ONW-D-1001-DMV-N-* (*-W, V, LA, G, B, R) | Incandescent: 0-800W @ 120V Fluorescent: 0-1200W @ 120V Fluorescent: 0-2700W @ 277V Max Load/Relay | 180°; 1000 sq. ft. | 120/277 VAC, 50/60 Hz | W=White, V=Ivory, LV=Light Almond, G=Gray, B=Black, R=Red |
| | | | | Notes Not all colors are available in stock and some color options may have extended lead times. |

Product Specifications

The Dual Technology Dual Relay Occupancy Sensing Wall Switch is a motion sensing lighting control and conventional wall switch all-in-one that is used for energy savings and convenience. The unit contains two relays that allow the control of two separate loads. The unit requires a neutral wire for installation.

The ONW-D-1001-DMV combines Ultrasonic (US) and Passive Infrared (PIR) sensor technologies to monitor a room for occupancy to deliver maximum energy savings and ensure the greatest sensitivity and coverage for tough applications without the threat of false triggers. PIR is used to turn the lights ON and then either or both technologies are used to keep the lights ON. In Automatic On Mode, the lights turn ON when a person enters the room. In Manual On Mode, the lights are turned ON by pressing the universally recognized light icon pushbutton. Each relay can be set independently to Automatic or Manual On Mode. The sensor includes self-adaptive technology that continuously self-adjust sensitivity and time delay in real-time, maximizing the potential energy savings that are available in the particular application.

Technology

Passive Infrared (PIR) and Ultrasonic (US) technology

Mechanical

Mounting Plate/Strap Dimensions: 4.195'' H x 1.732'' W (106.55 mm x 44 mm)Product Housing Dimensions: 2.618'' H x 1.752'' W x 1.9'' D (66.5 mm x 44.5 mm x 48.26 mm)

Environment:

- Operating temperature: 32°F to 104°F (0°C to 40°C)
- Relative humidity operating: 20% to 90% non-condensing
- For indoor use only

Housing: Durable, injection molded housing. ABS resin complies with UL 94V-0 **Mounting:** Fits in a standard 3.5" deep back box Can be mounted in multiple gang back box Refer to NEC box calculation for properly sized mounting box

Electrical

Electrical ratings (per relay):

- 120 VAC
 - Incandescent / Tungsten max load: 6.7 amps, 800W, 50/60 Hz
 - Fluorescent / Ballast max load: 10 amps, 1200W, 50/60 Hz
 - Electronic Ballast (LED): 3A
 - Motor Load: 1/4 HP @ 125 VAC
- 277VAC
 - Fluorescent / Ballast max load: 9.8 amps, 2700W, 50/60 Hz
 - Electronic Ballast (LED): 3A

Ballast compatibilty:

- LED loads
- Magnetic and Electronic ballasts

Hardware Specifications

LED Indicators:

- Red LED = PIR detection
- Green LED = Ultrasonic detection; Green LED acts as EcoMeter or nightlight locator

Controls and Performance

Time delays:

- · Self adjusting 15 seconds/test (10 min. Auto)
- · Selectable 5, 15, 30 minutes

Coverage:

- Major motion: 36' x 30'
- Minor motion: 20' x 16'

Light sensing level:

· 0 to 200 foot candles

Standards/Ratings

- cULus Listed Energy Management Equipment (UL916)
- FCC Compliant
- RoHS Compliant

Warning

- This product is not intended to be used in applications involving the use of ammonia-based or VOC cleaners.
- Use of ammonia-based or VOC cleaners on this device must be avoided.
 Prolonged use may cause loss of integrity and expose electrified components. If this occurs, turn OFF power to the unit and replace.
- For detailed cleaning guidelines please refer to: Controls Care and Maintenance instructions at the end of this document.

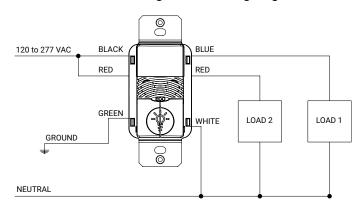
Warranty

Five year warranty standard

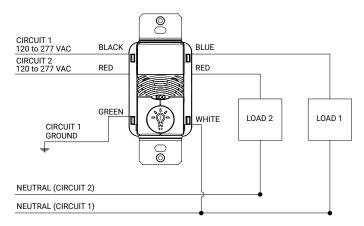


Wiring Diagrams

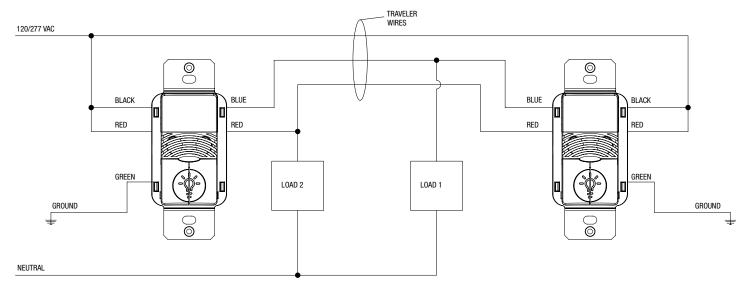
120/277 VAC dual level single circuit wiring diagram



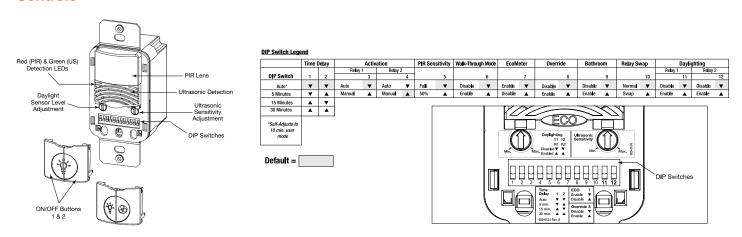
120/277 VAC dual level dual circuit wiring diagram



Three-way wiring diagram: Lights will turn OFF automatically when sensor that detected motion last, times out.



Controls

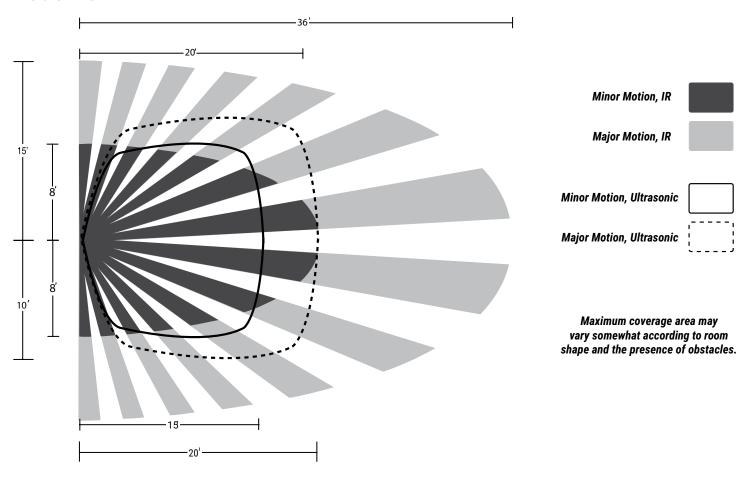




Greengate

Dual Tech Occupancy Sensor Switch with Dual 120/277VAC Relays

Field of View








Cooper Lighting Solutions 1121 Highway 74 South Peachtree City, GA 30269 P: 770-486-4800 www.cooperlighting.com

Cooper Lighting Solutions



Cooper Lighting Solutions has developed recommended guidelines for cleaning our products that will not impact the operation or finish of the product.

Recommended cleaning tips:

- · Never spray any fluids directly into the device.
- · Use of ammonia-based or VOC cleaners on this device must be avoided. Prolonged use may cause loss of integrity and expose electrified components. If this occurs, turn OFF power to the unit and replace.
- Use a damp rag or single-use wipe to avoid excess liquid penetrating the device.
- Be sure to wipe up remaining excess liquid after cleaning.
- · Ensure the cleaning agent used does not have harsh chemicals such as bleach, ammonia, highly alkaline or concentrated acids (such as hydrochloric acid that can be found inhousehold cleaners such as toilet bowl cleaners, bathroom tile and porcelain cleaners) as they could damage the device, causing them to become brittle and discolored.
- Cooper Lighting Solutions recommends the use of a mild liquid detergent and water to clean the devices. Single use wipes (e.g. Lysol brand or equivalent) are acceptable to use for cleaning the devices, however the single-use wipes cannot contain bleach, ammonia, highly alkaline or concentrated acids.



image for reference only

WARNING

This product is not intended for use in applications involving the use of ammonia-based or VOC cleaners.

Prolonged use may cause loss of integrity and expose electrified components.

> If this occurs, turn OFF power to the unit and replace.

Recommended cleaning instructions:

- · Never spray any fluids directly into the device.
- · Apply the mild liquid detergent to a damp cloth or paper towel. Single use wipes (e.g. Lysol brand or equivalent) are acceptable to use for cleaning the devices, however single-use wipes cannot contain bleach, ammonia, highly alkaline or concentrated acids.
- · If excess liquid is present, remove by wringing out the cloth or paper towel to avoid liquid penetration into the device.

5925 McLaughlin Road Mississauga, Ontario L5R 1B8 P: 905-501-3000 F: 905-501-3172

- · Clean the Cooper Lighting Solutions device by wiping over the surface with the damp cloth.
- Remove an excess liquid remaining on the device with a dry cloth or paper towel.

