Commercial Downlighting Product Guide

April 2021





We live in a world of evolving technology, standards and regulations. Designers, architects, electrical engineers, contractors and other professionals are seeking a partner they can trust to deliver product innovation, energy savings and reliability.

At Cooper Lighting Solutions, we build forward-thinking lighting solutions that make people's lives safer, while making buildings, homes and cities smarter and more sustainable. We deliver an industry-leading portfolio of indoor and outdoor lighting, lighting controls and smart lighting systems.

We question, we seek, and we solve. Because building a better world means asking tough questions and pushing harder for answers. Together with our customers, we create solutions that build a better world. At Cooper Lighting Solutions, we push past the ordinary to build brighter.



OFFICE	 Open office areas Private offices Conference rooms Corridors 	LobbiesBreak roomsRestroomsCanopies	StairwaysDining facilities
HEALTHCARE	 Patent rooms Office spaces Nurses stations Auditoriums 	 Lecture halls Diagnostic suites Labs Dining facilities 	LobbiesRestroomsCanopiesWalkways
HOSPITALITY	Guest roomsHallwaysStairwaysCanopies	 Restaurants Bars Lobbies Restrooms 	Meeting facilitiesBallrooms
EDUCATION	 Office spaces Labs Art studios Multi-purpose rooms 	 Auditoriums Lecture halls Lobbies Restrooms 	CanopiesWalkwaysStairways
RETAIL	 Display windows Dressing rooms Cash register areas 	DisplaysRestroomsStorage areas	
RESTAURANT	 Reception Waiting area Bar Booths and tables 	 Kitchen Restrooms Storage areas	
MULTI-DWELLING	 Living room Dining Kitchen Bedrooms 	 Bathrooms Closet / Storage Lobby / Elevator courts Indoor parking 	HallwaysStairwaysLaundryGym









Cooper Lighting Solutions Downlighting Product Guide










SPITALIT 0 I

















Z 0 DUCATI ш


RETAIL

















RESTAURANT

MULTI-DWELLING









BRANDS

Portfolio



Specification Downlighting



- Focused on architect and lighting designer requirements
- Highly configurable with high performance optical design for glare free illumination

HALO Commercial



Commercial Downlighting



- Focused on design build contractor & consulting engineer requirements
- Product offering built with energy efficiency, ease of installation and value in mind

HALO



General Purpose Downlighting



- A broad selection and patented installation features that are focused on the builder and contractor
- Widely distributed with in-stock availability


Portfolio

Specification Downlighting

Portfolio applies a balance of art and science in the design and engineering of its luminaires. It mingles features, efficacy, superior optical control and color into a quality product that provides comfort and efficiency.


Offered with cutting edge connected lighting technology, Portfolio downlights are among the highest efficacy LED luminaires available and can be utilized to create a sustainable lighted environment. Broad product offering can be specified for low or high ceilings in new construction, remodel and retrofit applications. Offered with narrow, medium, wide beam and wall wash reflectors. Designed to enhance any space, with exceptional glare control.





HALO[®] Commercial Commercial Downlighting

HALO Commercial is the professional's choice for efficiency, performance and value in design/ build, tenant improvement, and value engineered projects; delivering on lower watts per square foot in meeting commercial energy codes. With the balance of optical control and energy efficiency, and available with cutting edge connected lighting technology, HALO Commercial is the perfect choice for hospitality, healthcare, education, and institutional projects.



HALO[®]

General Purpose Downlighting

For over 60 years, HALO has been the industry leader in recessed lighting providing innovative and contractor friendly lighting products for residential and light commercial spaces. State-of-the-art engineering; on-going research and development; and a tradition of unparalleled service have made the HALO product line one that builders know and trust. HALO's longstanding industry leadership, brand equity and user preferences has been further reinforced as HALO has been chosen as the Brand Leader by Builder magazine subscribers for the last twenty-two consecutive years.



HL3







WAVELINX Connected lighting system



Take compliance, network security and energy savings into your own hands.

Automatic code compliance. 7-Tier network security features. Integrated wireless sensors to collect and transmit key building data. And, the ability to control your system from a mobile app and the ability to exchange data with third party applications.

It's simple: WaveLinx just works.

PORTFOLIO | HALO COMMERCIAL

	Family	Description	Delivered Lumens	Round	Square	Downlight	Wall Wash	Adjustable Accent	Multi-head Adjustable	New Construction	Remodeler	Retrofit	Direct (recessed no housing)	Surface/Suspended/Wall Mount	Flange less	Field Selectable Lumens	Field Selectable CCT	Tunable White	Dim to Warm	120V	UNV 120-277V	347V	Phase Cut	0-10V	Emergency	Connected
1"	LA1	Linear adjustable accent	3000		•			•		•	٠	•			•					•	•	•	•	•	•	•
	LD1	Linear downlight and wall wash	3000		•	•	٠			•	٠	•			•					•	•	•	•	•	•	•

	LCR2	Shallow lens downlight	800	•		•							•			•			•	•		•	•		
	LDA2	Round adjustable accent	2000	•		•	•	•	•	•							•	•	•	•	•	•	•	•	•
0 "	LDSQA2	Square adjustable accent	2000		•	•	•	•	•	•					•		•	•	•	•	•	•	•	•	•
	LD2	Downlight and wall wash	2000	•	•	•	•			•	•	•			•		•	•	•	•	•	•	•	•	•
	LSR2	Downlight cylinder	2000	•	•	•								•				•	•			•			
	LSRS2	Downlight shallow cylinder	2000	•	•	•								•				•	•			•			

	HL36A	Adjustable accent	1800	•	•	•	•	•				٠	•			•	•	•		٠	•		
	HL36SA	Adjustable square accent	1800	•	•	•	•	•				٠	•			•	•	•		٠	•		
3"	HL36AR	Adjustable accent remodel	1700	•	•	•	•		•		•					•	•	•		•	•		
	HL36SAR	Adjustable square accent remodel	1700	•	•	•	•		•		•					•	•	•		•	•		
	RA3	Adjustable accent	500	•	•		•	•	•	•				•			•			٠			
	RL3	Shallow lens downlight	500	•	•			•	•	•				•			•			٠			
	HLA3	Adjustable accent	500	• •	•		•	•	•		•						•			٠			
	HLB3	Lens downlight	500	• •	•			•	•		•			•			•			•			
	LDA3	Round adjustable accent	2300	•	•	•	•	•							•	•	•	•	•	٠	•	•	•
					_						· · ·												
	111.4.4	Adjustable secont	000																	•			i —

	HLA4	Adjustable accent	800	٠	•	•	•	•	•		•			٠	•		•		
	HLB4	Ultra-shallow lens downlight	800	•	•	•		•	•	•	•			•	•		•		
/ "	SLD4	Surface lens downlight	600	•	•	•		•	•	•		•		•	•		•		
4	SMD4	Surface lens downlight	800	•	•	•		•	•	•		•		•	•		•		
	RA4	Adjustable accent	600	•		•	•	•	•	•	•			•	•		•		


	Family	Description	Delivered Lumens	Round	Square	Downlight	Wall Wash	Adjustable Accent	Multi-head Adjustable	New Construction	Remodeler	Retrofit	Direct (recessed no housing)	Surface/Suspended/Wall Mount	Flange less	Field Selectable Lumens	Field Selectable CCT	Tunable White	Dim to Warm	120V	UNV 120-277V	347V	Phase Cut	0-10V	Emergency	Connected
	RL4	Lens downlight	900	•		•				•	•	•	•				•			•			•			
	RLD4	Full cutoff downlight	600	•		•				•	•	•					•			•			•			
	RSQ4	Square lens downlight	800		•	•				•	•	•					•			•			•			
	ML4	Modular downlight and wall wash	1100	•	•	•	•			•	•	•							•	•	•		•	•		
	LCR4	Lens downlight	1200	•		•				•	•		•				•				•			•		
	PR4	Lens downlight	4000	•		•	•			•	•	•		•		•	•				•			•	•	•
	HC4	Full cutoff downlight	4000	•		•	•			•	•	•									•	•		•	•	•
	HCC4	Full cutoff downlight cylinder	4000	•		•	•							•							•	•		•		
	PRS4	Square lens downlight	4000		•	•	•			•	•					•	•				•			•	•	•
4"	HCM1-2-3-4	1, 2 3 or 4 head multi-head recessed	1200 each	•		•			•	•	•				•						•		•	•	•	•
	LDA4	Round adjustable accent	2800	•		•	•	•		•					•				•	•	•		•	•	•	•
	LD4	Full cutoff round downlight	6000	•		•	•			•	•	•	•					•	•	•	•	•	•	•	•	•
	LER4	Full cutoff downlight cylinder	4000	•		•	•							•			•	•	•	•	•		•	•		•
	LDSQ4	Full cutoff square downlight	6000		•	•	•			•					•		•	•	•	•	•	•	•	•	•	•
	LDSQA4	Square adjustable accent	2800		•	•	•	•		•					•				•	•	٠		•	•	•	•
	LESQ4	Full cutoff downlight square cylinder	4000		•	•	•							•				•	•	•	•		•	•		•
	LERS4	Full cutoff downlight shallow cylinder	3000	•		•	•							•			•	•	•	•	•		•	•		•
	LSSQS4	Full cutoff downlight shallow square cylinder	4000		•	•	•							•				•	•	•	•		•	•		•
	LAM4	1, 2 3 or 4 head multi-head recessed	800 & 1200 each	•		•			•	•	•				•			•	•		•		•	•	•	•

* The starting price for HCM2, 3, 4 are not shown.


5"	Ai E RSQ5 ML56	Lens downlight Modular downlight, wall wash and accent	Delivered Lumens	•	Square	Downlight	Wall Wash	Adjustable Accent	New Construction	Remodeler	Retrofit	Direct (recessed no housing)	Surface/Suspended/Wall Mount	Flange less	Field Selectable Lumens	Field Selectable CCT	Tunable White	• Dim to Warm	• 120V	• UNV 120-277V	347V	Phase Cut	• 0-10V	Emergency	Connected
		Quiface lane downlight	1200																			•			
	SLD6 SMD6	Surface lens downlight Surface lens downlight	1200	•	•	•			•	•	•		•		-	•			•	•		•	•		
	HLB6	Ultra-shallow lens downlight	800	•	•	•			•	•	•	•	•		-	•			•	•		•	•		
	RA56	Adjustable accent	600	•	•	•		•	•	•	•	•			-	•			•	•		•	-		
,	RL56	Lens downlight	1200	•		•	•	•	•	•	•	•	•		-	•			•			•			
	RLD6	Full cutoff downlight	600	•		•	•		•	•	•	•	•		-	•			•			•			_
	RSQ6	Lens downlight	800	•	•	•			•	•	•				-	•			•			•			
	ML56	Modular downlight, wall wash and accent	1200	•		•	•	•	•	•	•							•		•		•	•		
6"	LCR6	Lens downlight	3000	•		•			•	•		•				•				•			•		
0	PR6	Lens downlight	4000	•		•	•		•	•	•		•		•	•				•			•	•	•
	HC6	Full cutoff downlight	4000	•		•	•		•	•	•									•	•		•	•	•
	HCC6	Full cutoff downlight cylinder	4000	•		•	•						•							•	•		•		
	PRS6	Square lens downlight	4000		•	•	•		•	•					•	•				•			•	•	•
	LDA6	Round adjustable accent	7500	•		•	•	•	•					•				•	•	•		•	•	•	•
	LD6	Full cutoff downlight	7000	•		•	•		•	•	•			•		•	•	•	•	•	•	•	•	•	•
	LER6	Full cutoff downlight cylinder	6000	•		•	•						•				•	•	•	•		•	•		•
	LDSQ6	Full cutoff downlight	7000		•	•	•		•					•			•	•	•	•	•	•	•	•	•
	LESQ6	Full cutoff downlight cylinder	6000		•	•	•		•					•			•	•	•	•		•	•		•
	LERS6	Full cutoff downlight shallow cylinder	4000	•		•	•		•	•	•			•		•	•	•	•	•	•	•	•	•	•
	LSSQS6	Full cutoff downlight shallow cylinder	4000		•	•	•		•					•			•	•	•	•		•	•		•

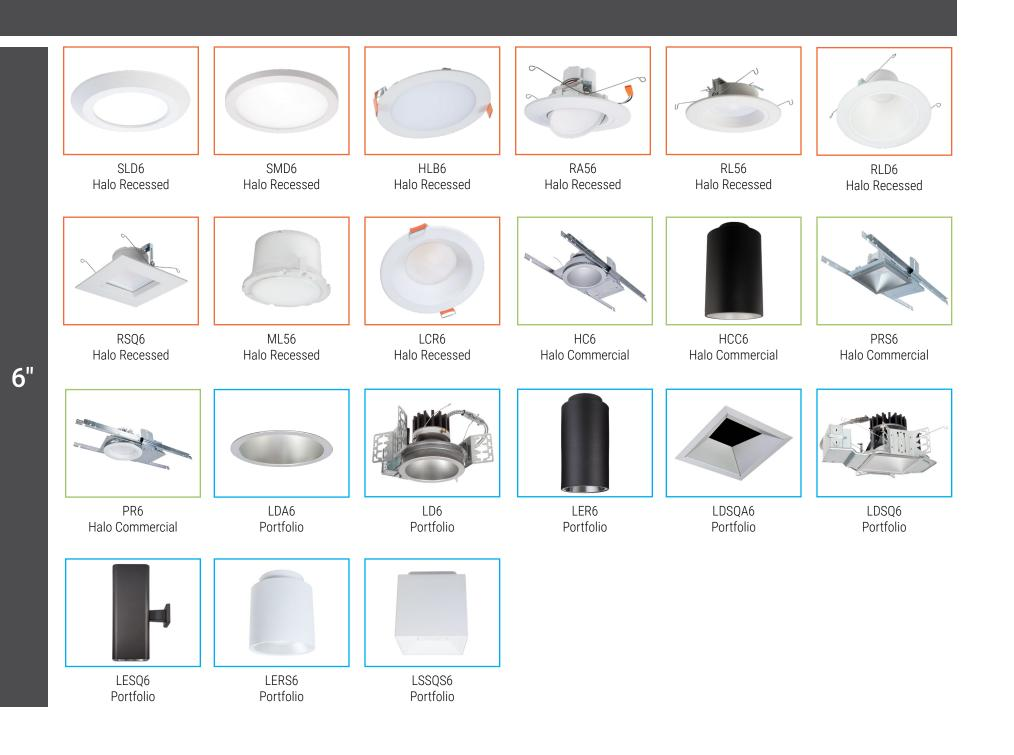
HALO

		Family	Description	Delivered Lumens	Round	Square	Downlight	Wall Wash	Adjustable Accent	New Construction	Remodeler	Retrofit	Direct (recessed no housing)	Surface/Suspended/Wall Mount	Flange less	Field Selectable Lumens	Field Selectable CCT	Tunable White	Dim to Warm	120V	UNV 120-277V	347V	Phase Cut	0-10V	Emergency	Connected
		HLB8	Ultra-shallow lens downlight	2200	•		•			•	•		•			•	•			•	•		•	•		
		LCR8	Lens downlight	8000	•		•			•	•						•				•			•		
		PR8	Lens downlight	4000	•		•	•		•	•	•		•			•				•			•	•	•
0"		HC8	Full cutoff downlight	8000	•		•	•		•	•	•									•	•		•	•	•
8"		HCC8	Full cutoff downlight cylinder	8000	•		•	•						•							•	•		•		
		LD8	Full cutoff downlight	20000	•		•	٠		•	•	٠						•	•	•	•	•	•	•	•	•
		LSR8	Full cutoff downlight cylinder	15000	•		•	•						•				•	•	•	•	•	•	•		•
		LSRS8	Shallow downlight cylinder	6000	•		•	•						•				•	•	•	•	•	•	•		•
12'	,	SMD12	Surface lens downlight	2000	•	•	•			•	•	•		•			•				•			•		
		HLB12	Surface lens downlight	2200	•		•			•	•		•			•	•				•			•		
							_									_				_						
14'		SMD14	Surface lens downlight	2000	•	•	•			•	•	•		•			•				•			•		



HALO Commercial







HLB8 Halo Recessed



LCR8

Halo Recessed

PR8 Halo Commercial



HC8 Halo Commercialcessed



HCC8 Halo Commercial

8"



LD8 Portfolio





LSRS8 Portfolio





Lighting Product Lines	Controls Product Lines
Ametrix	Greengate
AtLite	
Corelite	Connected Lighting Systems
Ephesus	Fifth Light (Canada Only)
Fail-Safe	HALO Home
HALO	WaveLinx
HALO Commercial	
Invue	IoT Platform
io	Trellix
IRiS	
Lumark	
Lumière	
McGraw-Edison	
Metalux	
MWS	
Neo-Ray	
Portfolio	
RSA	
Shaper	
Streetworks	
Sure-Lites	



Cooper Lighting Solutions 1121 Highway 74 South Peachtree City, GA 30269 P: 770-486-4800 www.cooperlighting.com

Canada Sales 5925 McLaughlin Road Mississauga, Ontario L5R 1B8 P: 905-501-3000 F: 905-501-3172

© 2021 Cooper Lighting Solutions All Rights Reserved Printed in USA Publication No. BR518110EN April 14, 2021 11:12 AM

All other trademarks are property of their respective owners.

Product availability, specifications, and compliances are subject to change without notice.