## **HALO**®

#### Description

The H5T recessed housing is designed for residential and light commercial applications. H5T features full-frame robust construction, feed through listing, Got Nail! bar hangers, and may support the use of higher wattage lamps. The wide variety of trims available allows a number of different lighting effects to be created with one basic housing. The H5T is designed for use non-insulated ceilings. If insulation is present it must be kept 3" from all sides of the housing. May be retrofit with compatible Halo LED lighting systems.

Catalog #	Туре
Project	
Comments	Date

#### **Specification Features**

#### Housing

- Single wall die-stamped CRS with white powder coat finish
- Housing adjusts in plaster frame to accommodate up to 1-3/8" ceiling thickness

#### **Plaster Frame**

- · Galvanized steel construction
- The housing can be removed from plaster frame to provide access to the junction box
- Plaster frame features include:
  - Patented regressed locking screw positioned for securing hanger bars from below the ceiling
  - Cutouts for easily crimping hanger bars in position
  - Halo name embossed on plaster frame

#### **Socket Plate**

- Rigid socket plate adjusts and locks without tools for various lamp sizes
- Socket plate and bracket may be removed when using socket supporting trims
- · Overspray protector included

#### Got Nail!™ Bar Hanger Bracket

Bar Hanger Features include:

- Pre-installed nail easily installs installs in regular lumber, engineered lumber and laminated beams
- Safety and guidance system prevents snagging, ensures smooth straight nail penetration and allows bar hangers to be easily removed if necessary
- Automatic leveling flange aligns the housing and lets you hold the housing in place with one hand while driving nails
- Five additional mounting points
- Mounting point on top for hanger

#### wire connection

 Integral T-bar clips snaps onto T-bars no additional clips required

#### q-Channel bars with Pass-N-Thru™

- q-Channel bars feature an unique inverted "q" interlocking channel for rigidity and stability
- Pass-N-Thru<sup>™</sup> feature allows bars to cross-over for tool-less shortening in tight spaces less than 12" without removing from the plaster frame. Push bars together and flex at score hole break points
- Housing can be positioned at any point within 24" joist span
- Bar hangers may be repositioned 90° on the frame

#### Slide-N-Side™ Junction Box

Junction box features include:

- Slide-N-Side™ connectors allow non-metallic sheathed cable for both U.S. and Canada to be installed without tools and without removing knockouts
  - Allows wiring connections to be made outside the junction box
  - Simply insert the cable directly into the trap after connections are made
  - accommodates the following standard non-metallic sheathed cable types:
     (115) #14/2 #14/3 #12/3 #12/3
    - (US) #14/2 , #14/3, #12/2, #12/3 (Canada) #14/2, #14/3, #12/2
- Positioned to accommodate straight conduit runs
- Seven 1/2" trade size conduit knockouts with true pry-out slots
   The stand 20 in 2 hours have
- cULus Listed 26 in 3 box volume
- Listed for through branch (8) No. 12 AWG branch circuit 90° C conductors through the box

#### **Quick Connect™**

- Three 4-port push-in "Quick Connect" wire nuts included in iunction box
- Speed installation and increase reliability
- No additional wire nuts required
- · Simply strip and insert supply wires

#### Socket

- Porcelain socket with nickel plated brass screw shell
- Snaps into trim for consistent lamp positioning
- Shipping insert protects socket from overspray

#### **Thermal Protector**

Self resetting thermal protector deactivates fixture if overheating occurs due to improper lamping or misapplied insulation

#### Trims

Halo Fit-All concept offers multiple trim options in a variety of design styles, and functional beam distributions to control beam angle and lumen delivery in accommodating various lamp types including Halogen, CFL and LED

#### Compliance

- cULus Listed 1598 luminaire
- cULus Listed for feed through
- cULus Listed for damp location
- cULus Listed for wet location, covered ceiling, with select trims
- IP rated (Improper Lamp)
- RoHS compliant
- Options to meet Trade Agreements Act requirements



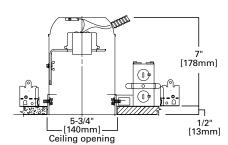


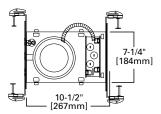


H<sub>5</sub>T

5" Non-IC, New Construction Housing, 120V

### **Dimensions**





#### **Special Features**

Got Nai!!™ bar hangers q-Channel bars with Pass-N-Thru™ Slide-N-Side™ junction box Quick Connect™ push wire nuts



### Ordering Information

Sample Number: H5T 5110WB

Order housing, trim and lamp (by others) separately for a complete luminaire.

## Domestic Preferences(1) TAA = Trade Agreements Act

#### Housing

[Blank] = Standard

H5T = 5" Non-IC, New Construction Housing, 120V

#### **Trims**

#### Reflectors



## 5020 PAR Reflector OD: 6-3/8" [162mm]

5020P=White Reflector, White Trim

5020H=Haze Reflector, White Trim 5020SC=Clear Specular Reflector, White Trim

**5020BL**=Black Specular Reflector, White Trim **5020SN**=Satin Nickel Reflector, Satin Nickel Trim **5020TBZ**=Tuscan Bronze Reflector, Tuscan Bronze Trim



### 5021 Full Reflector

0D: 6-3/8" [162mm]
5021H=Haze Reflector, White Trim
502SC=Clear Specular Reflector, White Trim
5021SN=Satin Nickel Reflector, Satin Nickel Trim 5021TBZ=Tuscan Bronze Reflector,

Tuscan Bronze Trim



## 5107 Specular Reflector, Self-flange OD: 6-5/8" [168mm]

5107SC=Specular Reflector, White Self-flange



#### 5120 Full Cone Reflector, Self-flange

OD: 6-5/8" [168mm]
5120WH=White Reflector, White Self-flange
5120SN=Satin Nickel Reflector, Satin Nickel Self-flange

5120TBZ=Tuscan Bronze Reflector, Tuscan Bronze Self-flange

#### **Baffles**



#### 5001 PAR Metal Baffle Splay

OD: 6-3/8" [156mm]

5001P=White Baffle, White Trim 5001MB=Black Baffle, White Trim 5001SN=Satin Nickel Baffle, Satin Nickel Trim 5001TBZ=Tuscan Bronze Baffle,

Tuscan Bronze Trim



#### 5010 PAR Metal Step Baffle

OD: 6-3/8" [156mm] **5010W**=White Baffle, White Trim 5010=Black Baffle, White Trim



### 5012 High Coilex® Baffle

OD: 6-3/8" [166mm] 5012W=White Baffle, White Trim 5012P=Black Baffle, White Trim



# 5016 Coilex® Baffle with Reflector OD: 6-3/8" [162mm]

5016W=White Baffle, White Trim

5016P=Black Baffle, White Trim



## 5102 Tapered Metal Baffle, Self-flange

OD: 6-5/8" [168mm] 5102WB=White Baffle, White Self-flange 5102BB=Black Baffle, White Self-flange



5109 Coilex® Tapered Baffle, Self-flange OD: 6-5/8" [168mm] 5109WB=White Plastic Straight Coilex Baffle, White Self-flange

5109BB=Black Plastic Straight Coilex Baffle, White Self-flange

5109BKBB=Black Plastic Straight Coilex Baffle,

Black Self-flange



#### <u>5110 Perftex</u>™ <u>Baffle, Self-flange</u>

OD: 6-5/8" [168mm] **5110WB**=White Perftex Baffle,

White Self-flange

5110WB=Black Perftex Baffle, White Self-flange

5110BKBB=Black Perftex Baffle, Black Self-flange



# 5125 Full Cone Baffle, Self-flanged OD: 6-5/8" [168mm]

5125WB=White Baffle, White Self-flange

5125BB=White Baffle, Black Self-flange 5125BKBB=Black Baffle, Black Self-flange

#### Adjustable - Eyeballs & Gimbals



# 5060 Adjustable Gimbal 20° Tilt, Self-flange OD: 6-3/8" [162mm]

5060P=White Gimbal, White Trim



## 5070 Adjustable Eyeball 30° Tilt, Self-flange


OD: 6-3/8" [162mm]

5070P=White Eyeball, White Trim 5070SN=Satin Nickel Eyeball, Satin Nickel Trim 5070TBZ=Tuscan Bronze Eyeball, Tuscan Bronze Trim



## 5071 Adjustable Eyeball 30° Tilt, Self-flange

5071P=White Eyeball, White Trim







### 5135 Eyeball 35° Tilt, Self-flange

OD: 6-5/8" [168mm] 5135WH=White Eyeball, White Trim, Selfflanged



#### 5165 Gimbal 35° Tilt, Self-flange

OD: 6-5/8" [168mm]

5165WH=White Gimbal, White Trim 5165BK=Black Gimbal, Black Trim 5165SN=Satin Nickel Gimbal, Satin Nickel Trim

5165TBZ=Tuscan Bronze Gimbal, Tuscan Bronze Trim



### 5222 Regressed Angle Cut Adjustable Gimbal

30° Tilt, Self-flange OD: 6-5/8" [168mm]

**5222WB**=White Baffle and Gimbal, White Trim 5222BB=Black Baffle and Gimbal, White Trim 5222SC=Specular Clear Reflector

and Gimbal, White Trim

5222H=Haze Reflector and Gimbal, White Trim

### **Lenses & Wet Location Showerlights**



5051 Frosted Glass Lens - Showerlight OD: 6-7/16" [164mm]

5051PS=Frosted Glass Lens, White Trim



<u> 5054 Frosted Glass Dome Lens - Showerlight</u>

OD: 6-3/8" [162mm] **5054PS**=Frosted Glass Dome Lens, White Trim **5054SNS**=Frosted Glass Dome Lens, Satin Nickel Trim

5054TBZS=Frosted Glass Dome Lens, Tuscan Bronze Trim



## 5150 Low Profile, Frosted Dome Glass Lens, Self-flange - Showerlight OD: 6-5/8" [168mm]

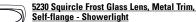
5150WH=Frost Dome Glass Lens with Reflector, White Plastic Self-flange

5150SN=Frost Dome Glass Lens with Reflector, Satin Nickel Plastic Self-flange

**5150TBZ**=Frost Dome Glass Lens with Reflector, Tuscan Bronze Plastic Self-flange



5162WH=Drop Opal Plastic Lens with Reflector, White Plastic Self-flange



OD: 6-7/8" [174mm]

5230AH=Frost Glass Lens, Aluminum Haze Squircle Trim
5230PN=Frost Glass Lens, Polished Nickel

Sauircle Trim 5230SN=Frost Glass Lens, Satin Nickel

Squircle Trim 5230TBZ=Frost Glass Lens, Tuscan Bronze Squircle Trim

5255 Soft Square, Frost Curve Glass Lens, Self-flange - Showerlight OD: 7-1/4" [183mm]

5255WH=Frost Curve Glass Lens with Reflector, White Plastic Self-flange 5255SN=Frost Curve Glass Lens with Reflector, Satin Nickel Plastic Self-flange

**5255TBZ**=Frost Curve Glass Lens with Reflector, Tuscan Bronze Plastic Self-flange

## 5145 Open Wet Location, Shallow Reflector, Self-flange - Showerlight \* OD: 6-5/8" [168mm]

5145WH=White Self-flanged 5145SN=Satin Nickel Self-Flanged

5145TBZ=Tuscan Bronze Self-Flanged Lamp Gasket= (Included)



5146WH=White Self-flanged 5146SN=Satin Nickel Self-Flanged 5146TBZ=Tuscan Bronze Self-Flanged

Lamp Gasket= (Included)

continued

Notes: (1) Only product configurations with this designated prefix are built to be compliant with the Trade Agreements Act of 1979 (TAA), Please refer to <u>DOMESTIC PREFERENCES</u> website for more information. Components shipped separately may be separately analyzed under domestic preference requirements. Accessories sold separately will be separately analyzed under domestic preference requirements.

\*Outdoor rated lamp only (purchase separately)



#### **Ordering Information**

Sample Number: H5T 5110WB

Order housing, trim and lamp (by others) separately for a complete luminaire.

Domestic Preferences(1)

Housing

[Blank] = Standard

TAA = Trade Agreements Act

H5T = 5" Non-IC, New Construction Housing, 120V

#### **Trims**

#### Open, Splay & Wall Wash



5000 PAR Metal Splay, Self-flange

OD: 6-3/8" [162mm] 0D: 6-3/8" [16Zmm] 5000P=White Splay, White Trim 5000SN=Satin Nickel Splay, Satin Nickel Trim 5000TBZ=Tuscan Bronze Splay, Tuscan Bronze Trim



5030 Wall Wash with Baffle
OD: 6-1/4" [159mm]
5030W=White Eyelid with White Baffle,
White Trim 5175P=White Eyelid with Black Baffle, White Trim



**5175 Open, Self-flange** OD: 6-5/8" [168mm] **5175WH**=White Self-flange 5175SN=Satin Nickel Self-flange 5175TBZ=Tuscan Bronze Self-flange



5176 Open, Self-flange OD: 6-5/8" [168mm] 5176WH=White Self-flange 5176SN=Satin Nickel Self-flange 5176TBZ=Tuscan Bronze Self-flange



5185 Open Splay, Self-flange OD: 6-5/8" [168mm] 5185WH=White Self-flange 5185SN=Satin Nickel Self-flange 5185TBZ=Tuscan Bronze Self-flange



5186 Open Splay, Self-flange OD: 6-5/8" [168mm] 5186WH=White Self-flange 5186SN=Satin Nickel Self-flange **5186TBZ**=Tuscan Bronze Self-flange

Notes: (1) Only product configurations with this designated prefix are built to be compliant with the Trade Agreements Act of 1979 (TAA). Please refer to <u>DOMESTIC PREFERENCES</u> website for more information. Components shipped separately may be separately analyzed under domestic preference requirements. Accessories sold separately will be separately analyzed under domestic preference requirements. Consult factory for further information.

\*Outdoor rated lamp only (purchase separately)





