Catalog #	Date	Prepared by	
Project	Туре	Notes	





ARFL - SLIM WALL OR FLOODLIGHT

WITH 5 CCT SELECT & PHOTOCELL SELECT TECHNOLOGY



INTERACTIVE MENU

- Order Information page 2
- Product Specification page 4
- Product Warranty page 4
- Product Dimensions page 3
- Photometric Data page 4

SLIM & MODERN DESIGN GENERAL-PURPOSE LED FLOOD LIGHT | 120V INPUT | 5CCT SELECT | PHOTOCELL ON/OFF | BRONZE HOUSING | MULTIPLE MOUNTING OPTIONS

The Halo Outdoor ARFL LED Slim Wall & Flood light is a family of versatile floodlights are designed to provide maximum light output in a modern slim form factor that can look good in residential and commercial applications.

TOP PRODUCT FEATURES



















- 3 sizes deliver 1,500 to 9,600 lumens
- Modern slim design with decorative wall mounting plate included
- Multiple ways to mount using standard 1/2" threaded tool-less adjustable knuckle
- · Easily select between 5 light color temperatures (2700K, 3000K, 3500K, 4000K, & 5000K) via remote control
- Integrated Photocell for Dusk to Dawn operation than can be turned on or off for manual switch operation
- Constructed of rugged die-cast aluminum housing in textured bronze finish
- 50,000 hours of rated lifespan
- IP65 Rated and sealed against dust and water perfect for demanding outdoor applications
- 5-year warranty

PRODUCT CERTIFICATION













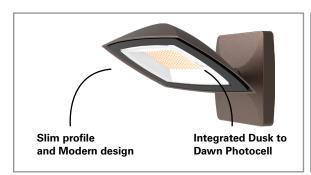
TYPICAL APPLICATIONS

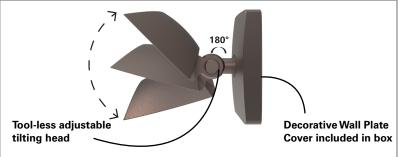


RESIDENTIAL AND LIGHT COMMERCIAL OUTDOOR

- Garages
- Carports
- Driveways
- Loading Bays
- Warehouses
- Apartment Complexes
- Hotels
- Offices
- · General Security Lighting.

PRODUCT FEATURE HIGHLIGHTS





ORDER INFROMATION

Catalog	Description	Material no.	UPC	Case	Case D	Weight		
Number	-			Qty	L	w	Н	(lbs)
ARFL15DBZ	WALL FLD DIECAST 15W 1KLM 5CCT D2D 120V	13605844	080083260928	4	12.8	9.96	9.1	9.92
ARFL30DBZ	WALL FLD DIECAST 30W 3KLM 5CCT D2D 120V	13605845	080083260942	4	14.76	12	10.24	13
ARFL50DBZ	WALL FLD DIECAST 45W 5KLM 5CCT D2D 120V	13605846	080083260966	4	14.76	12	10.24	13.23
ARFL80DBZ	WALL FLD DIECAST 80W 8KLM 5CCT D2D 120V	13605847	080083260980	4	14.76	13.58	11	19.2





PRODUCT DIMENSIONS

15W - SMALL





30W & 45W - Medium





80W - LARGE





PRODUCT SPECIFICATIONS

Construction

- Durable die-cast aluminum housing suitable for wet locations
- Slim modern profile less than 2" thick
- UV, & impact resistant PC lens
- Rust-resistant powder coated bronze finish
- 110-degree wide flood beam angle

Integrated Controls

- Dusk to Dawn (Nighttime on / Daytime off) via Integrated photocell sensor that can be manually turned off using remote control.
- Included remote control provides multiple functionalities including; On/Off, Toggle between 5 CCTs and turn On or Off the integrated photocell

Control Range: 4m Battery: CR2025

Mounting

- Mount as a Flood or Wall luminaire with included optional decorative wall cover plate
- Can be mounted to Walls or Eaves using included mounting bracket and decorative cover
- ½ NPS threaded knuckle mount factory installed and can be mounted to conduit bodies or to 4" electrical boxes
- Mounting hardware included in packaging

Electrical

- 5 Selectable light color temperature settings – 2700K / 3000K /3500K / 4000K / 5000K using included remote control
- Maintenance free LEDs with estimated 50,000 hours lifespan based on LM-80 results and TM-21 calculations.
- Rated for ambient operating temperature range from -40°F (-40°C) to 104°F (40°C)
- Electrical operating voltage 120V, 50/60Hz
- THD ≤ 20%; Power factor ≥ 90%
- CRI >70

Compliance

- UL certified for USA and Canada for wet locations
- Contains no mercury or lead RoHS compliant (RoHS 2.0)
- Energystar Listed
- IP65 Rated and sealed against dust and water perfect for demanding outdoor applications

Finish

 Rust-resistant textured bronze powder coat finish that provides superior resistance to weathering and corrosion.

Warranty

 Five year limited warranty, consult website for details. www.cooperlighting.com





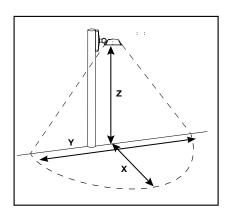
PHOTOMETRIC DATA

Catalog Number	Power	ССТ	Lumens	Efficacy	Legacy Equivalent	Voltage	Dimming	CRI	Lifespan	Photocell	
ARFL15DBZ	15W	2700K	1552	109	UP TO 100W INCANDESCENT	120V	NON- DIMMING	>70	50,000 HRS		
		3000K	1683	117							
		3500K	1706	126						INTEGRATED BUTTON PHOTOCELL. TURN ON OR OFF USING REMOTE CONTROL	
		4000K	1789	126							
		5000K	1661	117							
		2700K	3171	111	UP TO 200W INCANDESCENT						
		3000K	3434	118							
ARFL30DBZ	30W	3500K	3535	127							
		4000K	3587	128							
		5000K	3340	120							
		2700K	4798	111	UP TO 350W INCANDESCENT						
		3000K	5200	118							
ARFL50DBZ	45W	3500K	5578.4	125							
		4000K	5615	126							
		5000K	5274	118							
	80W	2700K	8472	107	UP TO 600W INCANDESCENT						
		3000K	9118	114							
ARFL80DBZ		3500K	9654	123							
		4000K	9623	124							
		5000K	8646	117							

ELECTRICAL DATA

Catalog Number	Power	120V		
ARFL15DBZ	15W	0.16A		
ARFL30DBZ	30W	0.3A		
ARFL50DBZ	45W	0.46A		
ARFL80DBZ	80W	0.82A		

SUGGESTED MOUNTING HEIGHT



Minimum Footcandl	0.50 FC								
Mounting Height (Z)	8′		10′		15′		20′		
Catalog Number	Lumens	Х	Υ	Х	Υ	Х	Υ	Х	Υ
ARFL15DBZ	1789	13	28	15	31	18	35	/	/
ARFL30DBZ	3587	16	34	18	38	22	45	/	/
ARFL50DBZ	5615	19	37	21	42	26	52	29	58
ARFL80DBZ	9623	22	42	25	48	31	60	35	68

X = Forward Throw

 $\mathbf{Y} = \mathsf{Wall} \; \mathsf{Spread}$

Z = Mounting Heights

Forward throw X = 1/2 Y for wall-mount applications only See IES files for detailed photometry

