Sales Order #:	Line #:

Select your button configuration: (choose only one per wallstation form)

Select your color: (choose only one) White (W) Ivory (V) Gray (G) Black (B)

Red buttons are available on some models as a product deviation request (PDR). All colors are not available on all products, refer to spec sheets for color options.

> Red buttons are available on some models as a product deviation request (PDR)

Select your desired engraving: (choose only one)

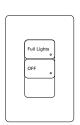
W1L-\*-ENGRV




W1L-RL-\*-ENGRV 1 Large buttor Raise & Lower



WWB1-W-ENGRV, WW1-W-ENGRV



W2L-\*-ENGRV 2 Large button WaveLinx PRO




W2L-RL-\*-ENGRV 2 Large button Raise & Lower WaveLinx PRO

3 BUTTONS




W2S-\*-ENGRV 2 Small buttons WaveLinx PRO



3


W2S-RL-\*-ENGRV 2 Small button Raise & Lower WaveLinx PRO



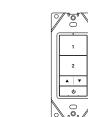
WB2L-S1-W-ENGRV WB2L-S2-W-ENGRV WB2L-W-ENGRV



W3L-\*-ENGRV 3 Large button On / Off WaveLinx PRO



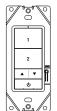
WB3L-S2-W-ENGRV WB3L-W-ENGRV 3 Large buttons On / Off Battery-powered WaveLinx PRO



WWB3-W-ENGRV WW3-W-ENGRV On / Off WaveLinx PRO

2

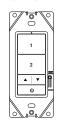
ψ



WWB3-RL-W-ENGRV WW3-RL-ENGRV 3 Large button Raise & Lower On / Off WaveLinx PRO



WWL3-W-ENGRV WWBL3-W-ENGRV 3 Large buttons On / Off WaveLinx LITE



WWL3-RL-W-ENGRV WWBL3-RL-W-ENGRV 3 Large buttons Raise & Lower On / Off WaveLinx LITE

	Firs 11 ( All engra	cha	rac	ter	s, 1	1pt	t fo	nt s	ize	(def	ault)	en.	
	Sample LIMITED					NGR	AVIN	G PE	R BL	JTTO	M		
				Sa	ampl	le Te	xt	•					
	Sample LIMITED	<b>2: I</b> TO	Larg (2) L	e Bu	itton S OF	i ENG	RAVI	NG F	PER E	BUTT	ON		
		Sar	nple	Тех	•			mple 2 Li	e Tex	đ			
	blank bu	tton	s use	che	ck bo	x ne	xt to	appro	opria	te bu	ttons	spa	се
Blank	Button 1	<u> </u>											
Blank													
	Button 2	2											
Blank		,						,					
	Button 3	3											
Blank													
	Button 4	<b>!</b> **											
Blank	D	**											
Blank	Button !	)^^_				<u> </u>							
DIBLIK	Button (	5**											
* *Bu	ttons 4, 5	& 6	only	apply	y whe	en usi	ing a	smal	l but	ton a	rrang	emei	nt.

Cont	act Information
Project	Name:
Room:	
Control	Address:
P.O. #:	
Page:	Quantity:

## To submit, please complete engraving options in configurator with Flash Order Submission.

- Allow 4-6 weeks for delivery from PO confirmation.
- Confirmation subject to approval.
- All wallstations ordered with custom text are non-returnable.

Sales Order #:	Line #:

2 Select your button configuration: (choose only one per wallstation form)

1 Select your color: (choose only one)
White (W) Ivory (V) Gray (G) Black (B)

Red buttons are available on some models as a product deviation request (PDR). All colors are not available on all

products, refer to spec sheets for color options.

LIMITED TO (1) LINE OF ENGRAVING PER BUTTON

Sample Text

LIMITED TO (2) LINES OF ENGRAVING PER BUTTON

For blank buttons use check box next to appropriate buttons space

Sample Text

On 2 Lines

Sample 1: Small Button

Sample 2: Large Button

Blank

**Button 1** 

Sample Text

Select your desired engraving:
 (choose only one)

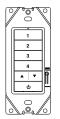
Red buttons are available on some models
 as a product deviation request (PDR)

First Letters Capitalized, Arial Font,
 11 characters, 11pt font size (default)

All engraving information should be typed not hand written.



W4S-\*-ENGRV W4S-RL-\*-ENGRV 4 Small buttons Raise & Lower On / Off WaveLinx PRO



WW5-RL-W-ENGRV WWB5-RL-W-ENGRV WWBL5-RL-W-ENGRV WWL5-RL-W-ENGRV

5 buttons Raise & Lower On / Off WaveLinx PRO WaveLinx LITE



W5S-\*-ENGRV 5 buttons On / Off WaveLinx PRO



WB5-S3-W-ENGRV 5 buttons Scenes, Raise & Lower On / Off Battery-powered WaveLinx PRO



W6S-\*-ENGRV 6 Small buttons Scenes On / Off WaveLinx PRO



WB6S-S3-W-ENGRV WB6S-S3D-W-ENGRV WB6S-S5-W-ENGRV 6 Small buttons Scenes, On / Off Battery-powered WaveLinx PRO

Blank				-							
	Button 2										
Blank				Î							
DIAIIK	Button 3										
Blank											
	Button 4**										
Blank											
	Button 5**										
Blank											
	Button 6**										
* *Bu	ttons 4, 5 & 6	only a <sub>l</sub>	oply w	hen us	ing a	sma	ll but	ton a	rrang	eme	nt.
Co	ntact l	nfo	rma	atio	n						

Quantity:

To submit, please complete engraving options in configurator with Flash Order Su
--

- · Allow 4-6 weeks for delivery from PO confirmation.
- Confirmation subject to approval.
- All wallstations ordered with custom text are non-returnable.

Project Name: \_\_\_

Control Address: \_\_\_\_

P.O. #: \_\_\_\_\_

Room: